Model Number **PFX-9100 Square Steel Poles**

DESCRIPTION

The square straight steel poles are designed for top or side mounted luminaries, with a new universal drill pattern on all four sides of the pole. Polycarbonate black plugs are included to cover all unused holes (12 total). SSS poles are stocked in 12', 15', 17', 20', 25' and 30' lengths in a dark bronze finish. Pole includes pole cap, base plate cover, hand-hole cover, anchor bolts, anchor bolt template and pole plugs.

CONSTRUCTION

- Hot dipped galvanized steel exceeds ASTM A500 Grade C (IS 2062 E350) with minimum yield strength of 50.000 PSI
- Base plates constructed of high strength ASTM A36 steel with 36,000 PSI minimum yield strength
- Galvanized high strength ASTM A55 anchor bolts (set of 4) with 55,000 PSI minimum yield strength
- Poles have a standard bronze polyester powder coat finish
- Pre-drilled universal hole pattern on all four sides for flexible luminaire attachment (accommodates 2"-3" on-center hole patterns)

INSTALLATION

- Pole includes spring-loaded polycarbonate pole cap, easily secured 2-piece base plate covercold rolled carbon steel hand hole cover with ground screw, anchor bolts and bolt circle template
- 12 Plugs provided to seal unused drill holes at top of pole

WARRANTY

I Year limited warranty

ORDERING INFORMATION & SPECS AT A GLANCE

Catalog Number	Height	Nominal Shaft Dimensions	Wall Thickness	Bolt Circle	Bolt Circle (Range)	Bolt Square (Range)	Base Plate Square	Anchor Bolt Size	Bolt Projection	Pole Weight
9100-4-G11-12-BZ	12 ft.	4"	0.119"	9"	8" - 11"	5.66" - 7.78"	10.5"	3/4"x 30"x 4"	3.5"	103 lbs
9100-4-G11-15-BZ	15 ft.	4"	0.119"	9"	8" - 11"	5.66" - 7.78"	10.5"	3/4"x 30"x 4"	3.5"	127 lbs
9100-4-G11-17-BZ	17 ft.	4"	0.119"	9"	8" - 11"	5.66" - 7.78"	10.5"	3/4"x 30"x 4"	3.5"	139 lbs
9100-4-G11-20-BZ	20 ft.	4"	0.119"	9"	8" - 11"	5.66" - 7.78"	10.5"	3/4"x 30"x 4"	3.5"	157 lbs
9100-4-G11-25-BZ	25 ft.	4"	0.119"	9"	8" - 11"	5.66" - 7.78"	10.5"	3/4"x 30"x 4"	3.5"	188 lbs
9100-5-G11-30-BZ	30 ft.	5″	0.119"	11"	10.5" - 12"	7.47" - 8.63"	11″	1"x 36"x 4"	3.5"	275 lbs

Anchor bolts :

9100-1- Set of 4, 3/4"x 30" (included with 4" pole)

9100-2- Set of 4, 1"x 36" (included with 5" pole)

PARAFLEX does not warrant or represent that the information is free from errors or omission. The information may change without notice and PARAFLEX is not in any way liable for the accuracy of any information printed and stored or in any way interpreted or used.


Fast Flexible Focused Lighting



PARAFL Fast Flexible Focused **L**

PROJECT NOTES DATE

TYPF




<u>Model Number</u> **PFX-9100** Square Steel Poles

PROJECT



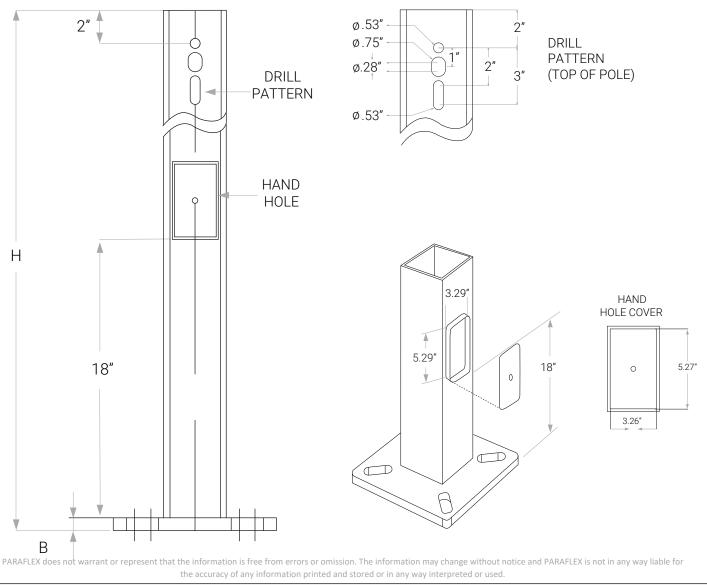
DATE

TYPE



Dimensions

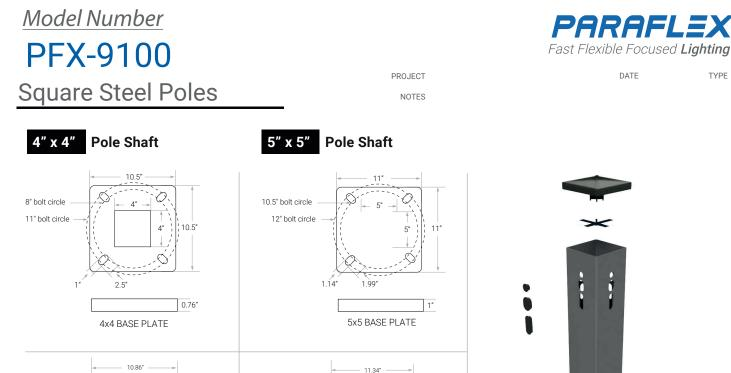
Н	В
15'-25'	0.75"
30'	1"

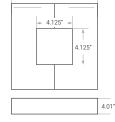


A 3 Luger Rd. #1 - Denville, NJ 07834

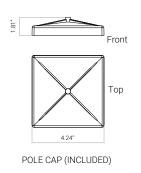
E info@paraflex.com W www.paraflex.com

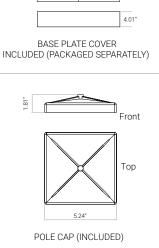
Fast Flexible Focused Lighting





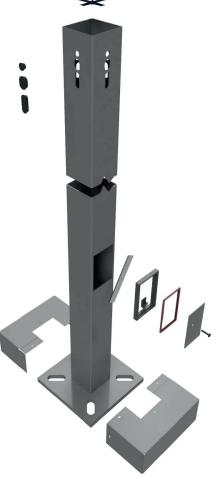
BASE PLATE COVER INCLUDED (PACKAGED SEPARATELY)





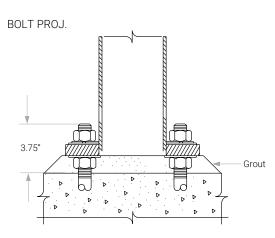
5.125

5.125'



TYPE

Anchor Bolts



PARAFLEX does not warrant or represent that the information is free from errors or omission. The information may change without notice and PARAFLEX is not in any way liable for the accuracy of any information printed and stored or in any way interpreted or used.

E info@paraflex.com

Fast Flexible Focused Lighting

PFX-9100

Square Steel Poles

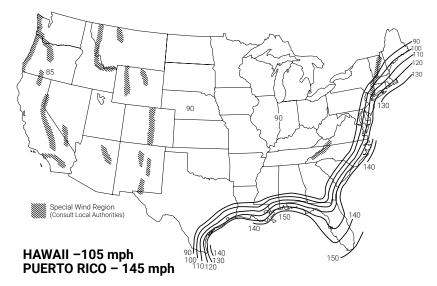
ASCE7-05 WIND MAP



PROJECT

DATE TYPE

FLORIDA REGION WIND MAP



Florida region wind map above is based upon 3-second gust winds and the 2017 Florida Building Code

Allowable Wind Loading (AASHTO)										
Catalog Number	Mounting Height (ft)	90 mph	100 mph	110 mph	120 mph	130 mph	150 mph	Anchor Bolt		
		EPA (ft ²)	Diameter (in)	Length (in)						
9100-4-G11-15-BZ	15	12.0	12.0	12.0	9.8	7.8	4.9	0.75	30	
9100-4-G11-17-BZ	17	12.0	12.0	9.9	7.6	5.9	3.3	0.75	30	
9100-4-G11-20-BZ	20	12.0	9.1	6.7	4.8	3.4	1.3	0.75	30	
9100-4-G11-25-BZ	25	7.0	4.6	2.7	1.3	0.3	-	0.75	30	
9100-5-G11-30-BZ	30	5.6	2.7	0.6	-	-	-	1.00	36	

• Applications: Lighting installations for side and top mounting of luminaires with an effective projected area (EPA) not exceeding maximum allowable loading of the specified pole in its installed geographic location.

- Allowable EPA, to determine max pole loading weight, multiply allowable EPA by 30 lbs.
- The Wind Maps are intended only as a general guide. Always consult local authorities to determine maximum wind velocities, gusting and unique wind conditions for each specific application.
- Allowable pole EPA for jobsite wind conditions must be equal to or greater than the total EPA for fixtures, arms, and accessories to be assembled to the pole. The responsibility lies with the specifier for correct pole selection. Installation of poles without luminaires or attachment of any unauthorized accessories to poles is discouraged and shall void the manufacturer's warranty.
- Wind speeds and listed EPAs are for ground-mounted installations. Poles mounted on structures (such as bridges and buildings) must consider vibration and coefficient of height factors beyond this general guide; Consult local and federal standards.
- Wind induced vibration brought on by steady, unidirectional winds and other unpredictable aerodynamic forces are not included in wind velocity ratings.
- Extreme wind events like hurricanes, typhoons, cyclones, or tor nadoes may expose poles to flying debris, wind shear or other detrimental effects not included in wind velocity ratings. Due to our continued efforts to improve our products, product specifications are subject to change without notice.
- Factory supplied template must be used when setting anchor bolts. Paraflex will deny any warranty claim for incorrect anchorage placement resulting from failure to use factory supplied template and anchor bolts.
- For the diameter and depth of concrete pads for anchor bolts, please consult a qualified engineer.

PARAFLEX does not warrant or represent that the information is free from errors or omission. The information may change without notice and PARAFLEX is not in any way liable for the accuracy of any information printed and stored or in any way interpreted or used.

E info@paraflex.com W www.paraflex.com



9500 POLEACCESSORIES

(Sold Separately)

Please check with factory for availability and lead-time.



PRODUCT SPECIFICATIONS (CONT.)

HORIZONTAL TENON POLE FITTERS



180° TWIN HORIZONTAL 2 3/8" **TENON FOR SQUARE POLES** 9501 (FOR 4" SOUARE POLE) 9502 (FOR 5" SOUARE POLE)

BULL HORNS



180° DOUBLE BULLHORN 2 3/8 " TENON 9508



180° TWIN VERTICAL 2 3/8 " **TENON FOR SOUARE POLES**

9511 (FOR 4" SQUARE POLE) 9512 (FOR 5" SQUARE POLE)

VERTICAL TENON POLE TOP FITTERS



SINGLE VERTICAL 2 3/8" **TENON FOR SQUARE POLES** 9520 (FOR 4" SQUARE POLE) 9521(FOR 5" SQUARE POLE)

WALL MOUNTING BRACKETS



9519

A 3 Luger Rd. #1 - Denville, NJ 07834



WALL MOUNT 90° BRACKET FITS 2 3/8" TENON



9522 (FOR 4" ROUND POLE)

9518

PARAFLEX does not warrant or represent that the information is free from errors or omission. The information may change without notice and PARAFLEX is not in any way liable for the accuracy of any information printed and stored or in any way interpreted or used.



90° TWIN HORIZONTAL 2 3/8"

TENON FOR SQUARE POLES

9503 (FOR 4" SQUARE POLE)

9504 (FOR 5" SQUARE POLE)

180° TRIPLE BULLHORN 2

3/8 " TENON

9509

180° TRIPLE VERTICAL 2 3/8

" TENON FOR SQUARE POLES

9513 (FOR 4" SQUARE POLE) 9514 (FOR 5" SQUARE POLE)

180° TWIN ARM STEEL FITS 2 3/8" TENON (BLACK COLOR)



90° TWIN ARM STEEL FITS 2 3/8" TENON (BLACK COLOR) 9525



90° OUAD ARM STEEL FITS 2 3/8" TENON (BLACK COLOR) 9526



90° QUAD HORIZONTAL 2 3/8" **TENON FOR SQUARE POLES** 9506 (FOR 4" SOUARE POLE) 9507 (FOR 5" SQUARE POLE)

REV: 02 2020

90° TRIPLE HORIZONTAL 2 3/8"

TENON FOR SOUARE POLES

9505 (FOR 4" SQUARE POLE)

180° QUAD BULLHORN 2 3/8 " TENON 9510



180° QUAD VERTICAL 2 3/8 " TENON FOR SQUARE POLES 9515 (FOR 4" SQUARE POLE)



90° QUAD VERTICAL 2 3/8 " **TENON FOR SQUARE POLES** 9516 (FOR 4" SQUARE POLE) 9517 (FOR 5" SQUARE POLE)



9524





ROUND POLE ADAPTER

W www.paraflex.com

P 973-340-6040

Fast Flexible Focused Li htin

€ info@paraflex.com