



LED HIGH BAY FOR HIGH TEMPERATURES
















PRODUCT FEATURES

- Excellent thermal management system ensures stable operation at 80°C / 100°C ambient temp.
- Long lasting performance L70>100,000 hours.
- IP66 for wet location & IK10 impact resistant for the harshest environment.
- 3G or 5G vibration rated for the most challenging applications.
- Hanging ring or universal bracket for any types of installation, both indoor and outdoor.
- 15 types of optic lens.



Designed for operation in an environment with ambient temperatures up to 100°C / 212°F. the low profile, rugged fixture is a worry-free, low maintenance lamp for maximum reliability, durability and shock, vibration and vandalism resistant, even in the harshest environment.

High temperature LED High Bay sets the industry standard with energy efficiency and durability for the longest-lasting performance in high ambient temperature industrial applications including manufacturing, power generation, water and wastewater, pulp and paper, metals and mining, chemical and petrochemical and oil and gas.

Disclaimer:

Due to the rapid pace of technology change in the Lighting industry, the Information and Data presented in this spec sheet is for reference purposes only, please confirm with PARAFLEX at the time of finalizing the order or design. PARAFLEX does not warrant or represent that the information is free from errors or omission. The information may change without notice and PARAFLEX is not in any way liable for the accuracy of any information printed and stored or in any way interpreted or used.





3 Luger Rd. #1 - Denville, NJ 07834







LED HIGH BAY FOR HIGH TEMPERATURES











9 Modules ~ 450W



6 Modules ~ 300W



PERFORMANCE LED Chip & CPL

LED Chip & CRI	Philips Lumileds / RA>70
Input Voltage	100-277VAC /200-480 VAC
ССТ	4500~5500K (2500~5500K Optional)
Beam Angle	20°/30°/50°/90°/110°/150°/30x100°/60x100° 130x70°/70x135°/75x145°/60x150°/73x133°
IP & IK	IP66 / IK10
Driver Brand	Meanwell-HLG / Meanwell-HVG
Power Factor	0.95 minimum
THD	20%Max
Housing	Aluminum Alloy
Work Temp	Max to 80°C/176°F, fixture with driver together Max to 100°C/212°F, fixture with remote driver
Mount Option	Standard U Bracket(Hang Ring)
Warranty	5 Years Warranty















3 Modules ~ 150W

1 Module ~ 50W

Disclaimer:

Due to the rapid pace of technology change in the Lighting industry, the Information and Data presented in this spec sheet is for reference purposes only, please confirm with PARAFLEX at the time of finalizing the order or design. PARAFLEX does not warrant or represent that the information is free from errors or omission. The information may change without notice and PARAFLEX is not in any way liable for the accuracy of any information printed and stored or in any way interpreted or used.





🞧 3 Luger Rd. #1 - Denville, NJ 07834







LED HIGH BAY FOR HIGH TEMPERATURES











SPECIFICATIONS

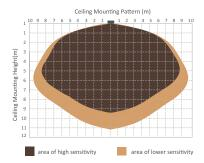
Power	Efficacy(IES)	Total Lumen	Dimension	Net Weight
50W	140LPW	7,000lm	273x366x245mm	5.2kg/11.5lbs
100W	140LPW	14,000lm	308x366x245mm	7.8kg/17.2lbs
150W	140LPW	21,000lm	402x366x245mm	9.3kg/20.5lbs
200W	140LPW	28,000lm	496x366x245mm	10.7kg/23.6lbs
300W	140LPW	42,000lm	684x366x245mm	16.5kg/36.4lbs
450W	140LPW	63,000lm	966x366x245mm	28.0kg/61.7lbs

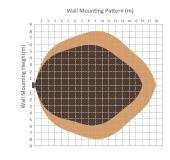
Microwave Sensor & Dimmer Option



Technical Data			
Operating voltage	120-277V	Standby power	approx. 0.5W
Switched power	Max.capacitive load: 800W @277V, 400W@120V	Warm time	20s
Detection area	10/50/75/100%, can be customized	Sensor principle	Microwave motion detector
Hold time	5S/30S/1min/5min/10min/20min/30min, can be customized	Microwave frequency	5.8GHz+/-75MHz
Standby period	0s/10s/1min/5min/10min/30min/1h/+∞can be customized	Microwave power	<0.2mw
Standby dimming level	10%/20%/30%/50% can be customized	Detection range	Max. (фxH):18m x 10m
Daylight threshold	2~50lux daylight/twilight/darkness, can be customized	Detection angle	30° ~ 150°
Operating temperature	-35°C ~ +70°C	Mounting height	Max.10m
IP rating	IP20, IP65(mounting in Hytronik special box)	Certificate	ETL, FCC

Detection Pattern





Disclaimer:

Due to the rapid pace of technology change in the Lighting industry, the Information and Data presented in this spec sheet is for reference purposes only, please confirm with PARAFLEX at the time of finalizing the order or design. PARAFLEX does not warrant or represent that the information is free from errors or omission. The information may change without notice and PARAFLEX is not in any way liable for the accuracy of any information printed and stored or in any way interpreted or used.



§ 973-340-6040



🕝 3 Luger Rd. #1 - Denville, NJ 07834





LED HIGH BAY FOR HIGH TEMPERATURES








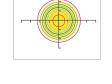


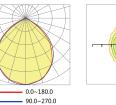


PHOTOMETRICS

Round Light Spot



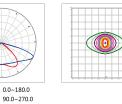


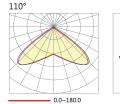




90°







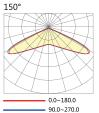










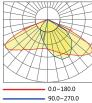


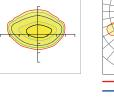




Rectangular Light Spot

70 x 135°



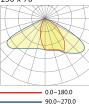


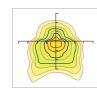


0.0~180.0

90.0~270.0







0.0~180.0

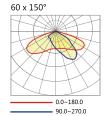
90.0~270.0

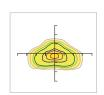
60 x 155°

75 x 145°

30×100°

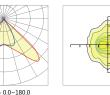






60 x 100°

90.0~270.0











Disclaimer:

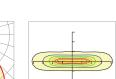
Due to the rapid pace of technology change in the Lighting industry, the Information and Data presented in this spec sheet is for reference purposes only, please confirm with PARAFLEX at the time of finalizing the order or design. PARAFLEX does not warrant or represent that the information is free from errors or omission. The information may change without notice and PARAFLEX is not in any way liable for the accuracy of any information printed and stored or in any way interpreted or used.



973-340-6040

🞧 3 Luger Rd. #1 - Denville, NJ 07834

info@paraflex.com paraflex.com



0.0~180.0 90.0~270.0





LED HIGH BAY FOR HIGH TEMPERATURES









INSTALLATION

For high performance and long term reliability the light should be installed in free air.

Hanging Ring Mount

1. Tighten the NUT attached to the hanging ring to ensure the hanging ring is securely connected to the light fixture.

2. Hang the ring to the field supplied by the mounting hook or chain.

3. Wiring. (Connect supply wires to luminaire wire leads per the wiring diagram using methods that comply with all applicable codes.)

Universal Bracket

1. Rotate the bracket to the desired angle and tighten screw to lock it.

2.Bolt the universal mounting bracket to the field mounting point. Bolt the center point before the two side points. Tighten the bolts to wrench tight.

3. Wiring. (Connect supply wires to luminaire wire leads per the wiring diagram using methods that comply with all applicable codes.)

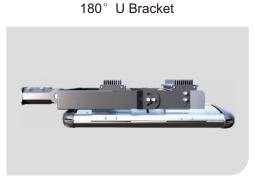


Hanging Ring



360° Heavy Duty U Bracket





360° Heavy Duty U Bracket + Slip Fitter

Disclaimer

Due to the rapid pace of technology change in the Lighting industry, the Information and Data presented in this spec sheet is for reference purposes only, please confirm with PARAFLEX at the time of finalizing the order or design. PARAFLEX does not warrant or represent that the information is free from errors or omission. The information may change without notice and PARAFLEX is not in any way liable for the accuracy of any information printed and stored or in any way interpreted or used.

973-340-6040









LED HIGH BAY FOR HIGH TEMPERATURES









ORDERING GUIDE Sample Part # PFX-2500-HT-75W-35K-V1-90°-GY-MS-LU HOUSING COLOR OPTIONS & ACCESSORIES WATTAGE COLOR TEMPERATURE (CCT) OPTICALS MODEL INPUT VOLTAGE PFX-2500-HT 35K 2500K - 3500K 30 X 100° GY RAL7045 GRAY 50W 50 WATTS V1 100-277VAC MS MOTION SENSOR 40K 3000K - 4000K 60 X 100⁰ PS PHOTOCELL V2 200-480VAC 100W 100 WATTS 50K 4000K - 5000K 900 RC REMOTE CONTROL 150W 150 WATTS 110⁰ IOT SMART CONTROL 200W 240 WATTS 150⁰ 300W 300 WATTS 70 X 135⁰ 70 X 145⁰ 450W 450 WATTS 60 X 150⁰ 73 X 133⁰ **30**0 130 X 70⁰ 60 X 155⁰ 100 X 150^o

MOUNTING OPTIONS

HR HANGING RING

SU SHORT ARM U BRACKET

- LU LONG AXIEL MOUNT U BRACKET
- LUS U BRACKET EDGE, LONG AXIEL MOUNT + SLIP FITTER

HRU HANGING RING + U BRACKET



Hanging Ring



180° U Bracket



360°Heavy Duty U Bracket



180° Heavy Duty U Bracket + Slip Fitter

Disclaimer:

Due to the rapid pace of technology change in the Lighting industry, the Information and Data presented in this spec sheet is for reference purposes only, please confirm with PARAFLEX at the time of finalizing the order or design. PARAFLEX does not warrant or represent that the information is free from errors or omission. The information may change without notice and PARAFLEX is not in any way liable for the accuracy of any information printed and stored or in any way interpreted or used.







3 Luger Rd. #1 - Denville, NJ 07834